




DRAGONFLY CC NEXT > SERIES

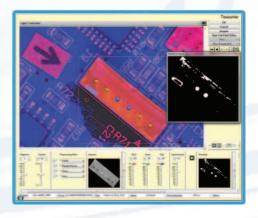
Conformal Coating Inspection

Following the winning philosophy which characterized its business in testing over three decades, based on the constant and rapid innovation of its testing solutions, Seica introduces the **DRAGONFLY CONEXT**>SERIES. This is the **new generation of systems** featuring a renovated and sleek look thanks to the premium materials of the chassis and innovative worth discovering performances.


The DRAGDNFLY CENEXT SERIES ensures a quick and complete examination of all coated assemblies. The combination of multi-colored LED lighting, UV-LED lighting with the color line scan camera enables clear Laquer Inspection. The full-scan imaging of the PCB will ensure proper detection of faults. Compared to manual inspection, the results of DRAGDNFLY CENEXT SERIES are not operator dependent, but always objective and reproducible.











The inspection allows rapid feedback of process faults (closed-loop).

The test results are displayed for documented repair of the module at the appropriate repair station. This results in time and cost savings as well as a significant increase in quality.


- DRAGONFLY CC NEXT>SERIES saves time, space and money.
- The typical payback is eight to twelve months.

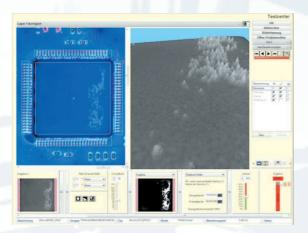
To receive a flawless end product and at the same time reduce the costs for quality control and on-going basis, inspection is required to make sure faults do not arise. AOI (Automatic Optical Inspection) allows an economical test of various processes.

Automatic and manual fabrication steps can therefore be verified using many diverse criteria. There is a demand for a flexible solution; it should provide a test with different requirements in mind and without an elaborate and complicated test program process. The program generation can be done in minutes.

Process optimization

Utilising DRAGONFLY CC NEXT) SERIES for conformal coating not only detects faults like missing areas and splash contamination but also helps with process control. Initial coating programs can be checked and fine-tuned to create uniform coating patterns with an even thickness. Existing processes can be monitored for changes during the production run. A blocked nozzle or a material change can easily be spotted.



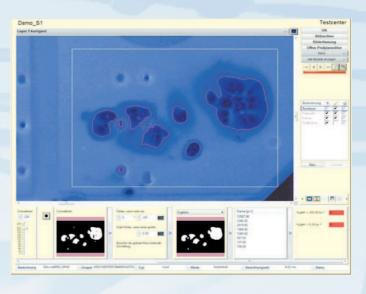


IDDUSTRY 4.0

Information, and the technology needed to collect and analyze data to obtain it, is key to the successful digitalization of the manufacturing process, which is at the heart of the **Industry 4.0** concept.

The **DRAGONFLY CENEXTYSERIES** line has all of the capabilities needed for implementation in any **Factory 4.0** scenario, providing the possibility to plug in any proprietary or third party information system to achieve the desired goals.

All the **DRAGONFLY CCNEXT**>SERIES testers feature the Industrial Monitoring solution "4.0"



In order to detect conformal coating defects, it is necessary that the coating material has an UV trace. The product has to illuminate with UV light and using the fluorescent light for the inspection.

Our solution use an High Power UV LED source to amplify the response of applied product and have a better result in testing.



ready" by Seica, to monitor current absorption, supply voltage, temperature, light indicators and other parameters useful to indicate the correct operation, to ensure predictive maintenance and make the systems compatible with the new standards of the fourth industrial revolution ongoing nowadays.

QUALITY THROUGH PROCESS CONTROL

RELIABLE FAULT DETECTION

- Painting zone (area)
- Paint splashes to 100µm (fully covered)
- Identification of DMC / barcode on the review page without additional Reader

HIGH INSPECTION DEPTH AND LARGE TEST FACILITY

- High-resolution color scanner
- Multi-color LED lighting Plus UV lighting
- 24Bit Color, 14.040 x 20.400 Pixel per Scan
- Board size: small ver. 300mm x 400mm, large ver. 420mm x 540mm
- High speed: 25mm/Second
- Entire surface in parallax view
- Twin system for simultaneous inspection of both sides of PCB's TOP/BOTTOM

GENERAL FEATURES

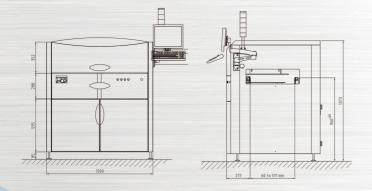
- Power supply: 230V 50Hz 1Ph+N+G; 4 A
- Total External Dimensions: 1200 x 1071 x 1373mm (L x W x H)
- Weight: 560Kg
- SMEMA compatible

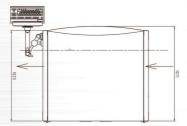
CLEAR OPERATION

- Display the error position and representation of error and comparison image
- Software (GUI) identical to the test system and repair stations
- Fault is assigned by pressing a button statistics
- Easy to use and train

STATISTICS AND PROCESS CONTROL

- Traceability by evaluating barcode / 2D code / RFID
- Cost savings because of quick process optimization
- Intuitive inspection plan
- Graphical interface
- Powerful and flexible test algorithms
- MLD1200: fixed optical system, only mirrors and illumination are moving, almost no wear.
- Low maintenance.
- MTBF = 1,300,000 Scans / UV Lights 5000 Hours.
- One-Pass-Scan: complete test of the board in one pass scan.
- Timing depend on board size between 6 and 25 sec.





Seica reserves the right to change any technical specification without notice

GLOBAL SUPPORT NETWORK

Thanks to the global extension of Seica and its subsidiaries, Seica can ensure local service support wherever the customer needs it, in addition to 24-hour telephone assistance.

NEXTYSERIES

SEICA VORLDWIDE



SEICA SpA via Kennedy 24

10019 Strambino - TO- ITALIA Tel: +39 0125 6368.11 Fax: +39 0125 6368.99

E-mail: sales@seica.com



PROXIMA S.R.L. E-mail: info@proxima-ate.com



SEICA Inc.

E-mail: dave.sigillo@seicausa.com



SEICA FRANCE SARL E-mail: dupoux@seica.fr



SEICA ELECTRONICS (Suzhou) Co.Ltd.



É-mail: seicachina@seica.com

Brochure Dragonfly-CC Next series UK ver. 01 11/2017

www.seica.com

SEICA DEUTSCHLAND GmbH